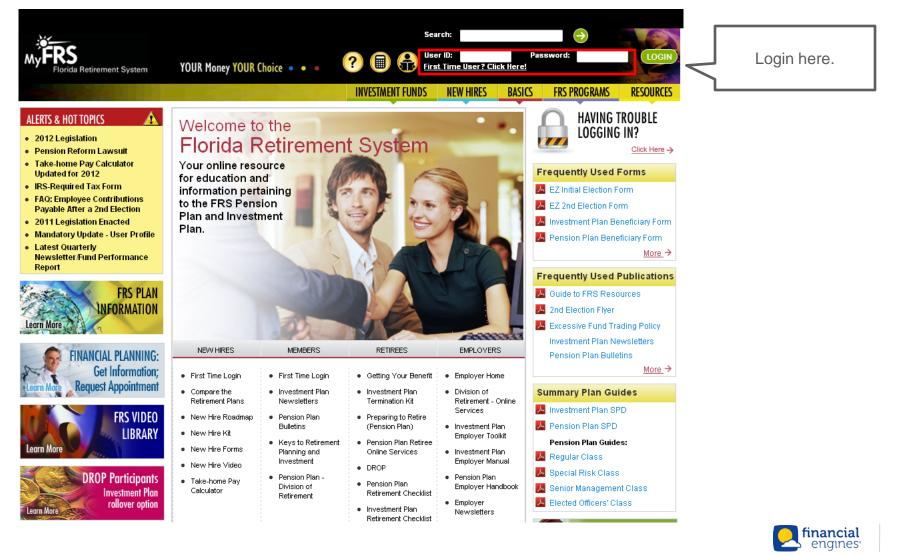
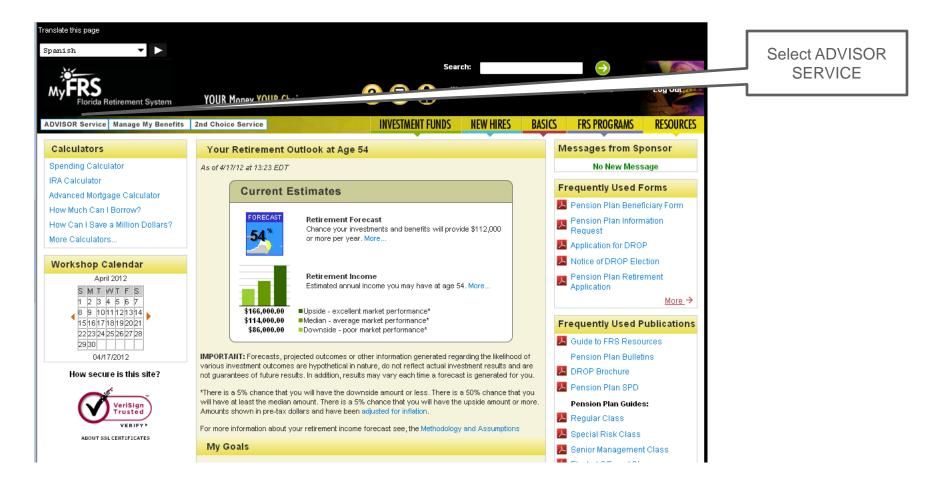
## Financial Engines' Data Aggregation



#### Login to MyFRS.com

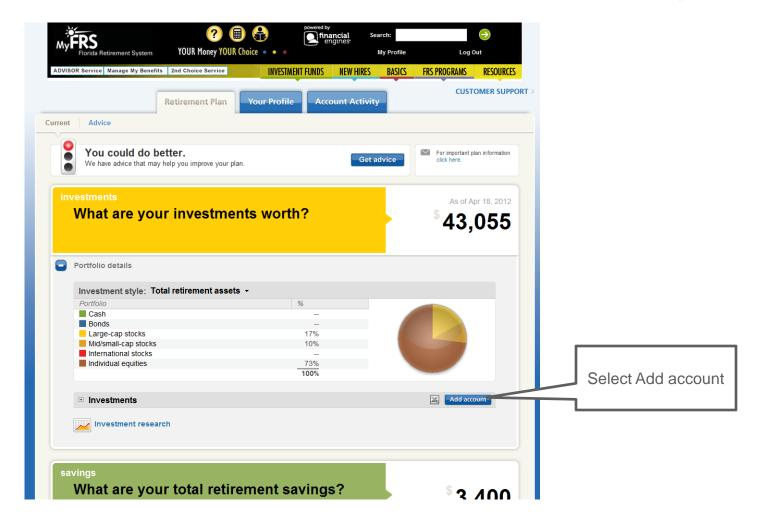


#### **Custom Home Page**



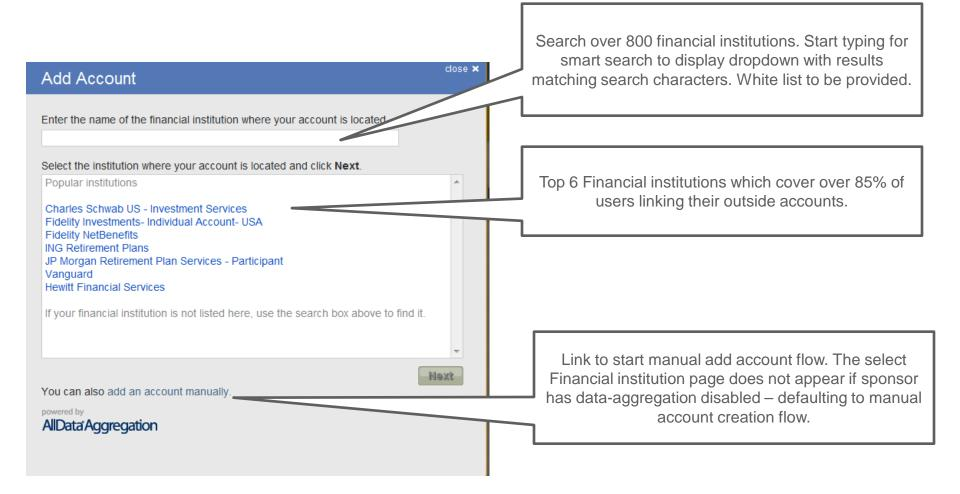


#### **ADVISOR SERVICE Home Page**



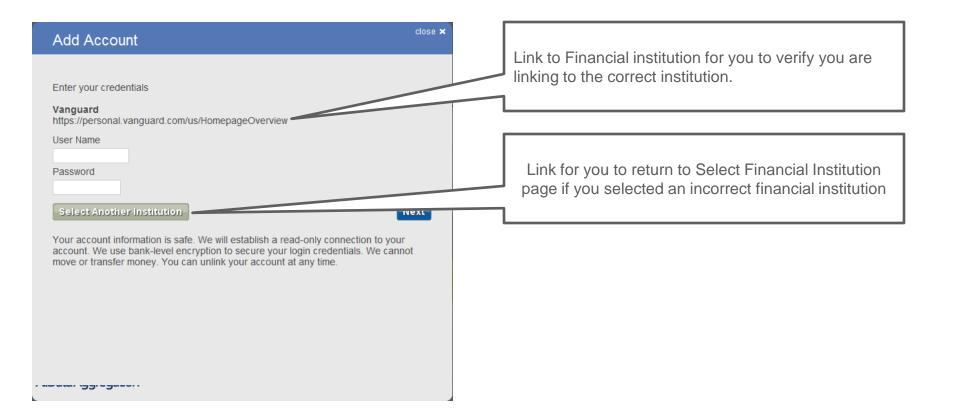


## Select Financial Institution (Step 1 of 3)





## Enter Credentials (Step 2 of 3)



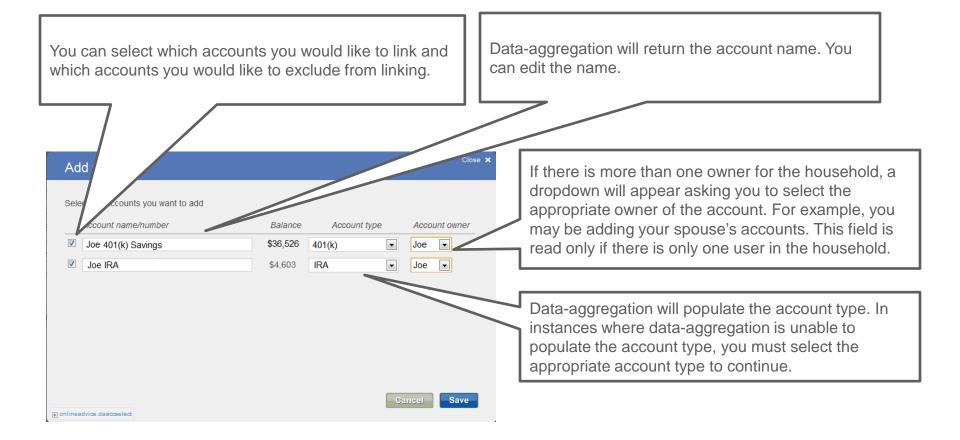


## Credentials – Security Questions

Add Account	Sometimes, the financial institution will require additional security questions to be answered after you
	enter your credentials.
ID Ameritrade requires additional information.	
This institution has additional security challenge questions that need to be answered correctly before we can proceed. Please correctly answer the challenge question(s) below.	
TD Ameritrade https://wwws.ameritrade.com/cgi-bin/apps/LogIn	
What was your high school mascot?	
Select Another Institution Next	

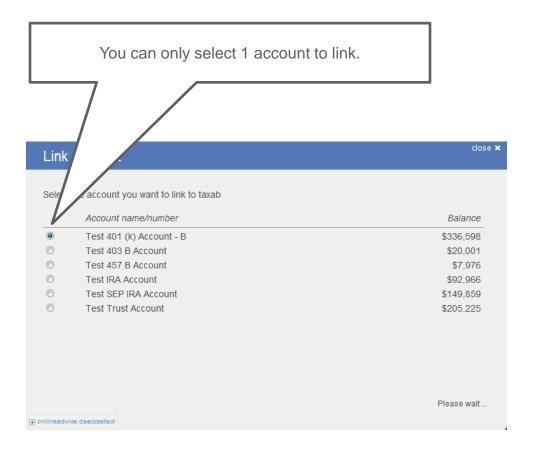


## Select Accounts (Step 3 of 3)





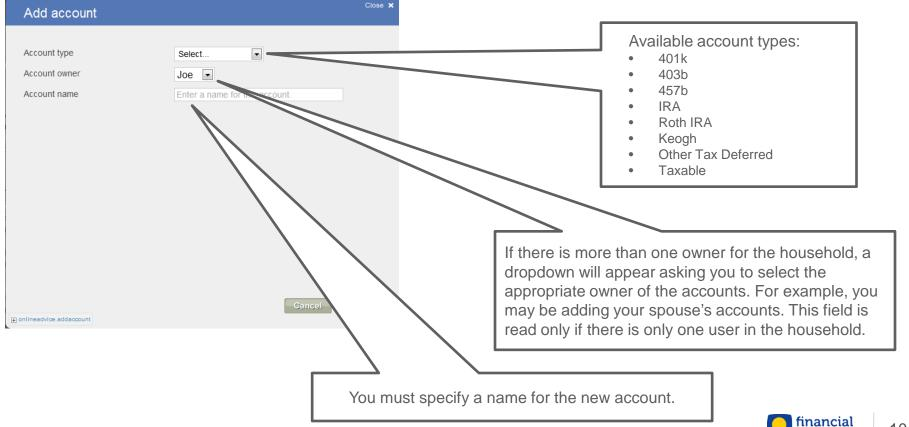
#### Linking Manually Created Account





## Creating Account Manually (Step 1 of 2)

# • To enter an account manually, user must click "Add account manually" from the Select Financial Institution page.



engines

### Creating Account Manually (Step 2 of 2)

You can select to add any one of the below investment types. Each investment type determines the investment row type and its respective fields.

- Mutual Fund or stock
- Cash

+ onlineadvice.editinvest

Other Investment

When a mutual fund or stock is selected, you can begin typing a mutual fund, generic fund or stock and the system will return results based on the characters typed. Type "generic" for the system to display all relevant generic assets.

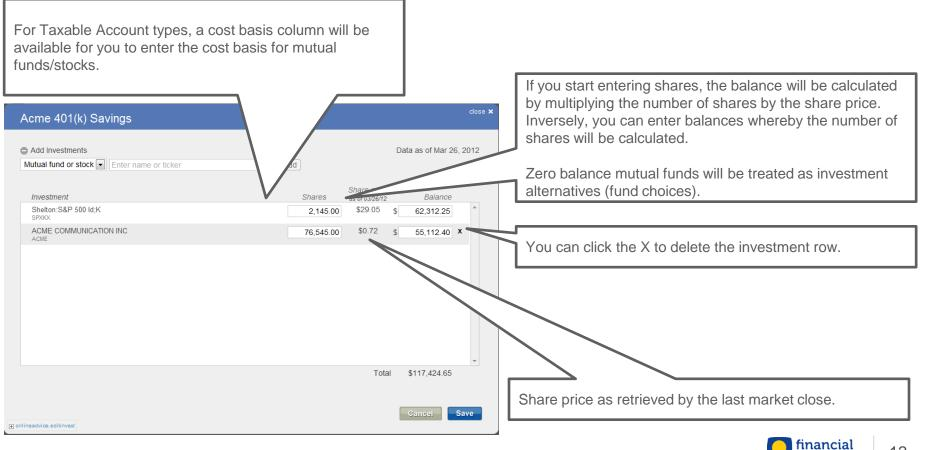
Acme 401 ings					
Add Investments Mutual fund or stock Enter name or ticker	Add		Data as of Mar 2	6, 20	)12
Investment	Shares	Share price as of 03/26/12	Balance		
Shelton:S&P 500 ld;K SPXKX	2,145.00	\$29.05	\$ 62,312.25		*
ACME COMMUNICATION INC	76,545.00	\$0.72	\$ 55,112.40	x	
					Ŧ
		Total	\$117,424.65		

Save

**financial** engines<sup>,</sup>

#### Investments Page – Edit Investment

# • Investments can also be accessed by clicking "edit" next to each respective account in the Savings or Investments drawer



engines

#### Contributions

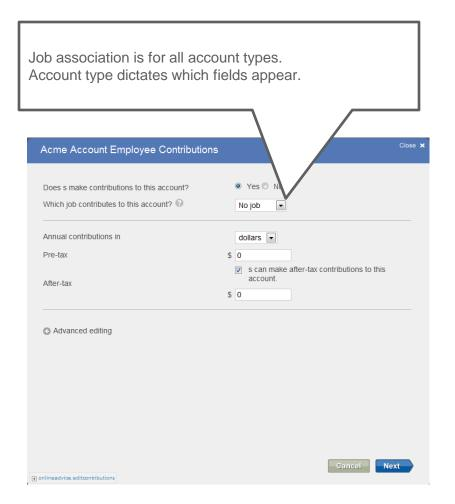
#### Contributions are a two page standard flow

- IRA, Roth IRA and Taxable account types do not have an Employer Contributions page
- Employee and Employer Contributions can be accessed by clicking "edit" next to each respective account in the Savings or Investments drawer

Which job contributions in dotars  Annual contributions in dotars  Annual contributions in dotars  Annual contributions in dotars  Annual contributions in account  S 0 Annual contributions to this account  S 0 Annual contributions to this account  My Job's employer matches Up to contribution of  S This account  My Job's mon-matching contributions  My Job's mon-matching contributions  My Job's mon-matching contributions  My Job's mon-matching contributions  S	
Winch job contributes to this account?     No job       Annual contributions in     dotars       Pre-tax     s       Annual contributions in     dotars       Vis / Sol's employer matches     Image: Sol matches       My Job's non-matching contributions (Image: Sol matches)     Image: Sol matches       O Advanced editing     Sol matches     Sol matches	
Annual contributions in dotars  Annual contributions in dotars  Annual contributions in dotars  Annual contributions in dotars  Annual contributions in this account  Annual contributions  Annual contribut	
Annual contributions in dotars	•
Pre-tax S 0 This acc The tax contributions to this account s 0 Not to exceed S My Job's non-matching contributions 0 My Job's non-matching contributions 0 My Job contributions 0 My Job contributions 0 S	dollars 💌
After-tax:	ount has additional match rules
Aner-tax S 0 My Job's non-matching contributions () My Job contributes S	dollars 💌
O Advanced editing	
O Advanced editing	dollars 💌
	45 M M
- Concel Net	Ganadi



### **Employee Contributions**



There is no Job Association for IRA, Roth IRA or Taxable. Contributions are always enabled for IRA, Roth IRA and Taxable. Account type dictates which fields appear. Please note that Employer contributions are not available for IRA, Roth IRA and Taxable account types.

Acme Account Employee	e Contributions		close 🗙
Enter your contributions for this a	ccount		
Deductible 🕜	\$ 0		
Non-deductible 🔇	\$ 0		
Advanced editing			
		Const	Save
nlineadvice.editcontributions		Cancel	Save

+



## **Employer Contributions**

Acme Account Employer Contribution	Close 🗙	
My Job's matching contributions 📀 ———————————————————————————————————		Employer matching contributions.
My Job's employer matches	%	¬
Up to contribution of	\$ dollars 💌	
Not to exceed	<ul> <li>This account has additional match rules</li> <li>\$ dollars •</li> </ul>	
My Job's non-matching contributions 🖗		
My Job contributes	\$ dollars •	
Not to exceed	%	Employer non-matching contributions.
	Gancel	
onlineadvice.editemployercontributions		



#### Fund Choices

# • Fund Choices can be accessed by clicking "edit" next to each account in the Savings or Investments drawer

Acme Account		Close 🗙	Supermarket dropdown selection. You can add
Fund Choices 🕢 Do you want specific fund recommendations	for this account? <ul> <li>Yes</li> <li>No</li> </ul>		supermarket AND multiple fund families.
If you would like specific fund recommendat tell us where your account is located ②	Select		
Calvert Funds Gabelli F	ce Funds John Hancock Funds Funds JP Morgan Funds nds Legg Mason Funds sell Funds MainStay Funds nds MFS Funds Sachs Funds Northern Funds s Oppenheimer Funds Funds PIMCO Funds	n invest in. Putnam Funds Schwab Funds SunAmerica Funds T Rowe Price Funds TA IDEX Funds USAA Funds Vanguard Funds Wells Fargo Funds	You can select a maximum of five fund families. If you elect to receive fund specific recommendations, you must select either a supermarket or fund family.
To enter individual fund choices, go to the i Add the fund but leave the balance as \$0.	vestments page and search for an individ	ual fund. Cancel Save	



#### **Account Details**

#### Account Details can be accessed by clicking "edit" next to each respective account in the Savings or Investments drawer

		User can edit account name
Acme 401(k) Savings	close 🗙	
Account type Account name	401(k) Acme 401(k) Savings	
Account owner	test <ul> <li>Include in retirement forecast (2)</li> </ul>	User can opt to include or not include the account in the retirement forecast
onlineadvice.editaccount	Cancel	



17